

Item No.:	
Order No.:	_
Qty:	Date:

# ONE TUB SINK WITH LEFT DRAIN BOARD

### **Features**

- 16 or 18 gauge stainless steel
- One tub sink with left drain board
- Polished finish stainless steel
- Stainless steel legs with cross bracing
- Extra welded under tubs for longevity
- Strainer opening diameter 3-5/8"

### **Suggested Accessory:**



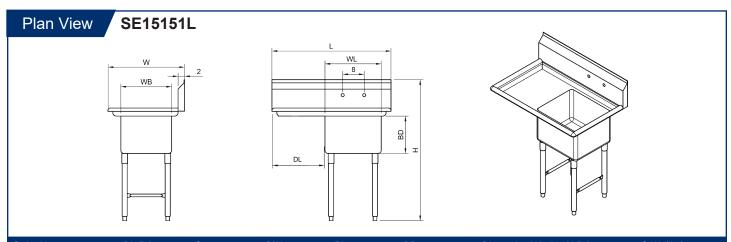






# **Description** One Tub Sink With Left Drain Board

This sink is corrosion-resistant, more durable and built to last. Plus, it's easy to maintain and can be wiped clean at the end of the day. With the added drainboard you can increase your drying space and declutter your drying racks and countertops. With the added work space, you can organize your kitchen and create an efficient work flow. Your staff will appreciate the extra room and health inspectors will applaud your attention to standard codes and regulations.



Order No.	DL (in)	Gauge	BW	BL	BD	Dimension W x L x H (in)	G.W. (lbs)
SE15151L	15	18	15	15	12	21 x 33-1/8 x 45	31
SE18181L	18	18	18	18	12	24 x 39-1/8 x 45	41
SEE18181L (Econ.)	18	18	18	18	12	24 x 39-1/8 x 45	38
SE18181L24	24	18	18	18	12	24 x 45-1/8 x 45	42
SH18241L	18	16	18	24	14	30 x 39-1/8 x 45	60
SH24241L	24	16	24	24	14	30 x 51-1/8 x 45	66



Item No.:	
Order No.:	
Qty:	Date:

# ONE TUB SINK WITH RIGHT DRAIN BOARD

## **Features**

- 16 or 18 gauge stainless steel
- One tub sink with right drain board
- 8" wall mounted faucet holes
- Polished finish stainless steel
- Stainless steel legs with cross bracing
- Extra welded under tubs for longevity
- Strainer included, opening diameter 3-5/8"

#### **Suggested Accessory:**







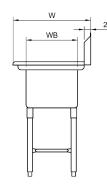


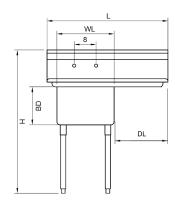
# **Description** One Tub Sink With Right Drain Board

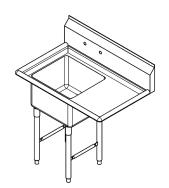
This sink is corrosion-resistant, more durable and built to last. Plus, it's easy to maintain and can be wiped clean at the end of the day. With the added drainboard you can increase your drying space and declutter your drying racks and countertops. With the added work space, you can organize your kitchen and create an efficient work flow. Your staff will appreciate the extra room and health inspectors will applaud your attention to standard codes and regulations.

# Plan View

## SE15151R







Order No.	DL (in)	Gauge	BW	BL	BD	Dimension W x L x H (in)	G.W. (lbs)
SE15151R	15	18	15	15	12	21 x 33-1/8 x 45	31
SE18181R	18	18	18	18	12	24 x 39-1/8 x 45	41
SEE18181R (Econ.)	18	18	18	18	12	24 x 39-1/8 x 45	38
SE18181R24	24	18	18	18	12	24 x 45-1/8 x 45	42
SH18241R	18	16	18	24	14	30 x 39-1/8 x 45	60
SH24241R	24	16	24	24	14	30 x 51-1/8 x 45	66