

| Item No.:  |       |  |
|------------|-------|--|
| Order No.: |       |  |
| Qty:       | Date: |  |

## STANDARD DOUBLE OVER-SHELF

#### **Features**

- All polished stainless steel
- Space saver mounting design
- Shipped knock-down
- Shelf holds up to 200 lbs







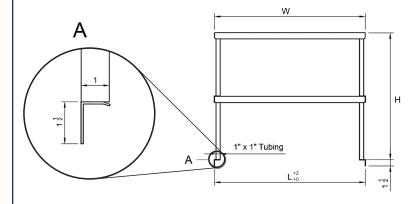
# Description

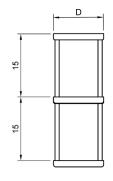
## **Standard Double Over-Shelf**

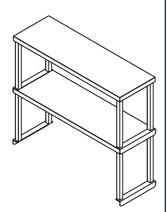
This overshelf has two storage shelves to maximize the available space of your kitchen. Its stainless steel construction ensures long-lasting durability to stand up to repeated use, and the whole shelf easily mounts on top of your beverage air S model. This storage shelf ships knocked down, but is easy to assemble and install. It comes with the required hardware for installation.

# Plan View

DS-1644







| DS-1644 16 x 44 x 30 200 42 | Order No. | D x W x H (in) | Load Cap. (lb) | G. W. (lb) |
|-----------------------------|-----------|----------------|----------------|------------|
|                             | DS-1644   | 16 x 44 x 30   | 200            | 42         |